

HCV: Expanding Access to Cure

Norah Terrault, MD, MPH
Professor of Medicine
Chief of Gastroenterology and Liver Diseases
Keck Medicine of University of Southern California

Keck Medical Center of USC Keck Medicine of USC

Tuesday, November 19th, 2019

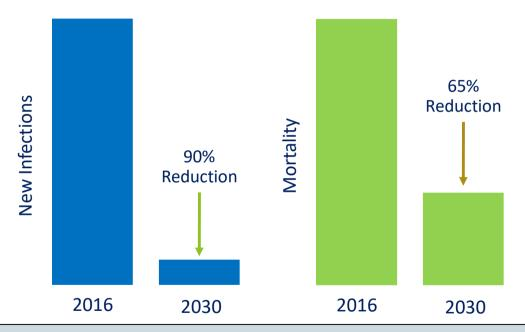




Viral Hepatitis Elimination by 2030



WHO Global Hepatitis Strategy, 2016-100 California Lo



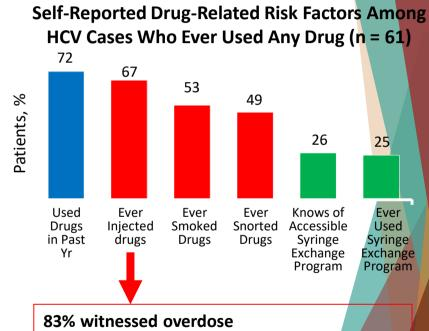
In May 2016, the World Health Assembly endorsed the Global Health Sector Strategy (GHSS) on viral hepatitis 2016–2021. The GHSS calls for the elimination of viral hepatitis as a public health threat by 2030 (reducing new

- Ambitious goals
- Recent projections for US indicates we are off track by 20+ years

Newly Reported HCV Infections Among Individuals Age 15-19 Yrs in 8 California Counties in 2018



- 8 participating CA counties:
 Imperial, Lake, Monterey, Orange,
 Placer, Riverside, San Luis Obispo,
 and Santa Cruz
 - N = 472 patients eligible
- Responded to patient questionnaire:
 n = 114 (24%)
 - Median age 26 yrs
 - 68% White
 - 48% female



63% ever had naloxone access while injecting

44% needed naloxone during overdose but

did not have it

Ohringer, AASLD 2019, Abstr 166.

Limited Awareness of Risk and Access to Preventive Services Among Newly Identified HCV Cases



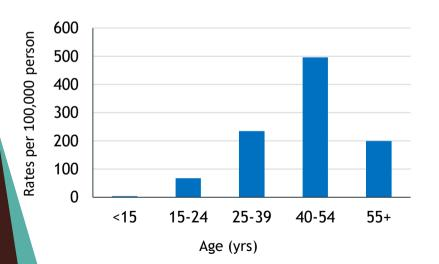
Characteristics of Newly Identified Patients N=114	(%)
Not currently seeing HC provider for HCV	58
Never taken antiviral medications for HCV	96
Acute case with jaundice or elevated LFTs and ≥ 1 symptom	16
Thought they were at risk for HCV before diagnosis	33
Ever been incarcerated for > 24 hrs Received tattoo/piercing while incarcerated Injected while incarcerated (shared injection equipment)	27 29 39
Exchanged sex for drugs, money, or housing in past yr	4

Acute and Chronic HCV Among Al/AN's (IHS 2005-2015)

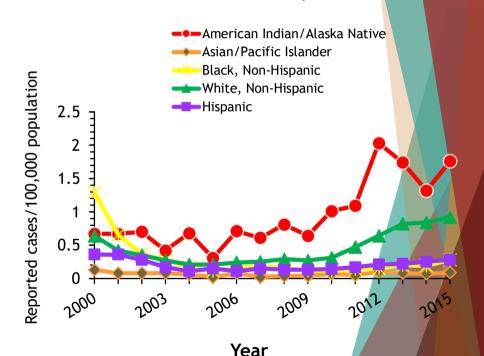
Tribal A unified response to the opioid crisis in California Indian Country



- Estimated 120,000 persons chronic HCV in tribal health
- Predominantly among 40-54 yo

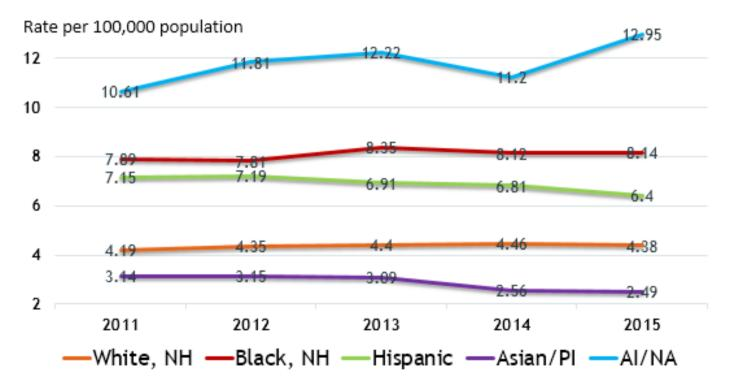


Incidence of acute HCV, 2000–2015









We Have the Many Tools to Achieve Elimination of HBV and HCV



Diagnosis:

- ▶ Risk groups known
- ▶ Diagnosis is simple

Prevention:

- Effective, durable vaccine for HCV
- Harm reduction works for HCV

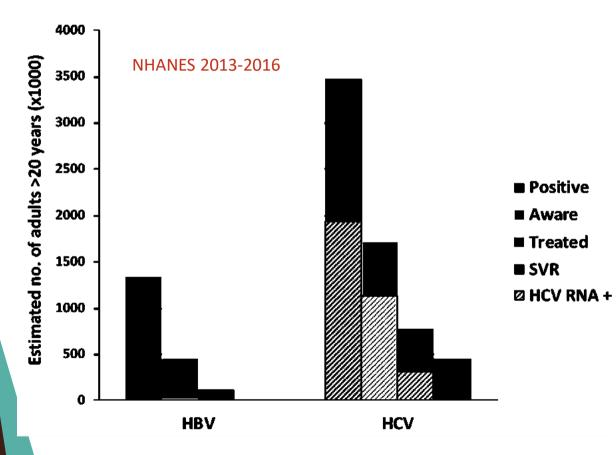
Safe and effective treatment:

- HBV: suppressive
- HCV: curative

Gaps in the Cascade of Care







HBV:

- 32% aware
- 28% of aware on treatment

HCV:

- 49% aware
- 45% of aware persons treated
- 59% of treated patients achieved SVR

A unified response to the opioid crisis in California Indian Coun

- Adults born between 1945-1965
- Risk-based:
 - IDU
 - Receipt of blood products prior to 1992 (clotting factors prior to 1987)
 - Hemodialysis
 - HIV+



HCV Guidance: Recommendations for Testing, Managing, and Treating Hepatitis C



- ALT elevated
- Recognized exposure: needlesticks, children of HCV+ moms

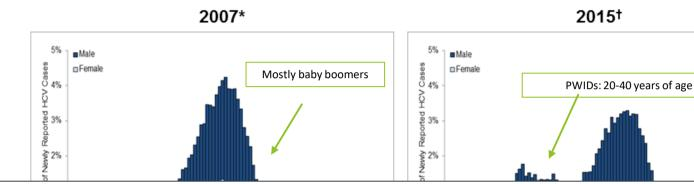
AASLD-IDSA

- All pregnant women
- Opt-out screening in jails/prisons

The Second Wave of HCV in the U.S.







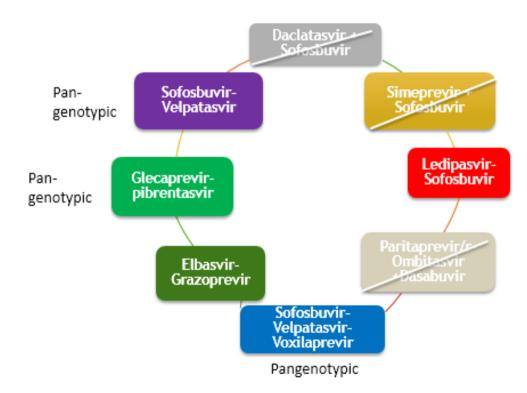
AASLD/IDSA: One-time screening for all persons ≥18 years of age

- ~30,000 new HCV infections per year, increasing since 2006
- Parallels the rise in opioid abuse with new consequences

Many DAA Options Provide Cure Across a Broad Spectrum of Patients

What defines cure?

- SVR12 = undetectable HCV RNA 12 weeks after completion of treatment
- ~95% of patients achieve SVR12 with initial treatment





HCV GUIDANCE: RECOMMENDATIONS FOR TESTING, MANAGING, AND TREATING HEPATITIS C

Simplified HCV Treatment* for Treatment-Naive Patients Without Cirrhosis



WHO IS ELIGIBLE FOR SIMPLIFIED TREATMENT

Patients with chronic hepatitis C who do <u>not</u> have cirrhosis and have <u>not previously</u> received hepatitis C treatment

WHO IS NOT ELIGIBLE

Patients who have any of the following characteristics:

- · Prior hepatitis C treatment
- Cirrhosis
- Prior liver transplant
- HIV or HBsAg positive
- End-stage renal disease (ie, eGFR <30 mL/min/m²)
- Currently pregnant

Cirrhosis assessment

Liver biopsy is not required. The cutoffs of the following tests suggest cirrhosis. If any test suggests cirrhosis, treat the patient as having cirrhosis.

- ▶ FIB-4 >3.25
- Platelet count <150,000/mm³</p>
- ▶ APRI >2.0
- ▶ Fibroscan™ stiffness >12.5 kPa

Pretreatment laboratory testing

Within 6 months of initiating treatment

- Complete blood count (CBC)
- Hepatic function panel (ie, albumin, total protein, total and direct bilirubin, alanine aminotransferase [ALT], aspartate aminotransferase [AST], and alkaline phosphatase levels)
- Calculated glomerular filtration rate (eGFR)

Anytime prior to starting antiviral therapy

- Quantitative HCV RNA (HCV viral load)
- HIV antigen/antibody test
- Hepatitis B surface antigen (HBsAq)

Before initiating antiviral therapy

Serum pregnancy testing and counseling about pregnancy risks of HCV medication should be offered to women of childbearing age.

Treatment Simplification



RECOMMENDED REGIMENS*

Glecaprevir (300 mg) / pibrentasvir (120 mg) to be taken with food for a duration of 8 weeks

Sofosbuvir (400 mg) / velpatasvir (100 mg) for a duration of 12 weeks

- Select based on drug-drug interactions, patient preference (pill #, packaging, # wks)
- Insurance preference

ON-TREATMENT MONITORING

- Inform patients taking diabetes medication of the potential for symptomatic hypoglycemia. Monitoring for hypoglycemia is recommended.
- Inform patients taking warfarin of the potential for changes in their anticoagulation status. Monitoring INR for subtherapeutic anticoagulation is recommended.

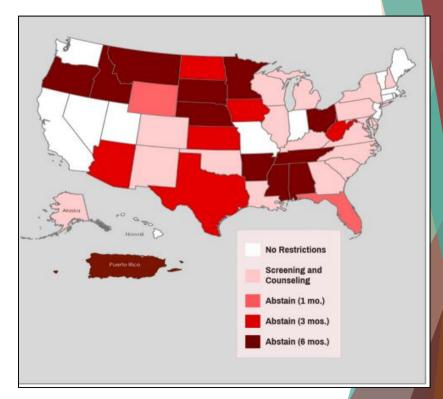
- No laboratory monitoring is required for other patients.
- An in-person or telehealth visit may be scheduled, if needed, for patient support, assessment of symptoms, and/or new medications.

Patients Using Drugs/Alcohol Denied Access to HCV Treatment in Some States





- Medicaid reimbursement criteria for DAAs based on required drug/alcohol abstinence period
- In California, this should not be a barrier to accessing HCV treatment



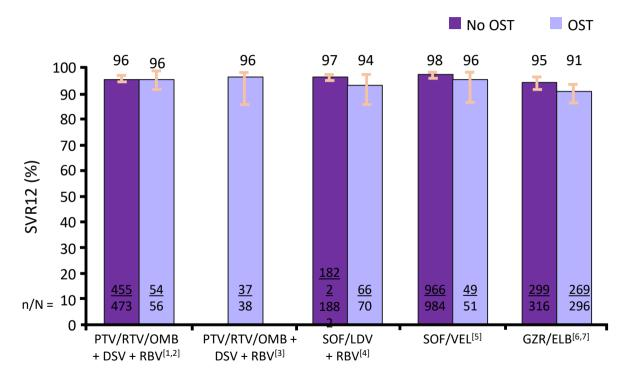




DAA Therapy in PWID: OST vs Non-OST







In clinical trials:

Rates of SVR are comparable in patients on OST and those not

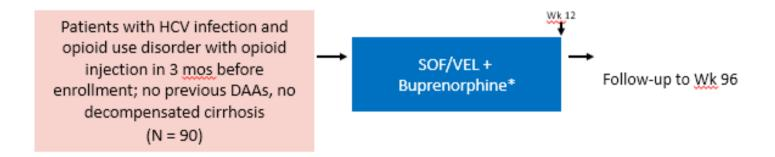
OST: opiate substitution therapy

Feld JJ, et al. N Engl J Med. 2014; Puoti M, AASLD 2014; La

ANCHOR Substudy: Colocation of HCV and Buprenorphine Treatment



- Substudy of single-arm HCV treatment trial in Washington, DC
 - Endpoints: adherence to SOF/VEL, SVR12 rate; risk behaviors, HCV reinfection, HIV acquisition



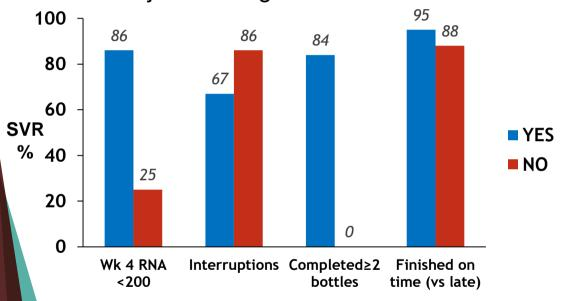
*Buprenorphine started between Wk 0-24 of SOF/VEL treatment initiation with follow-up for 1 yr at same center and with same provider as HCV treatment.

Anchor Study: SOF/VEL in PWIDs





Active injection drug use within 3 m treated with SOF/VEL x 12w, n=66



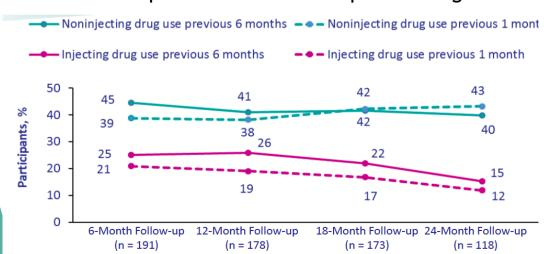
- 78% achieved SVR
- SVR lower if:
 - HCV RNA>200 IU/mL at week 4
 - <8 weeks of therapy total
- Finishing late even 14d
 late no effect on SVR

- High SVR rates despite imperfect adherence
- Missed doses and finishing late had little effect on SVR

HCV Reinfection and Injecting Risk Behavior in Patients on OST Post EBR/GZP Treatment

Tribal A unified response to the opioid crisis in California Indian Country

- Assessments every 6 months
- Compared viral sequences at baseline and at recurrence to see if reinfection
- Urine drug screen
- Participant-reported behaviors
- Behavioral questionnaire: self-reported drug use

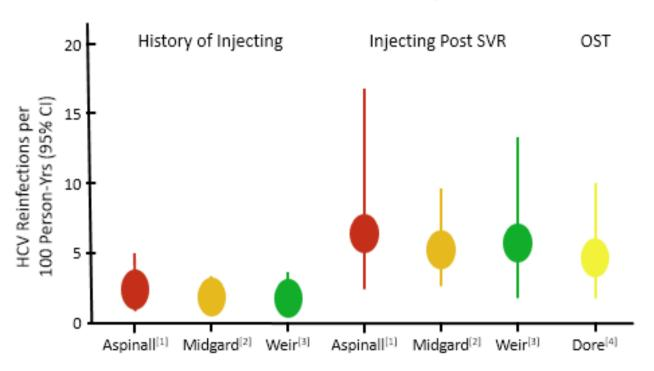


Reinfection rate was 2.3/100 person-yrs

Persistent reinfection rate of 1.6/100 person-yrs

HCV Reinfection by Study Population



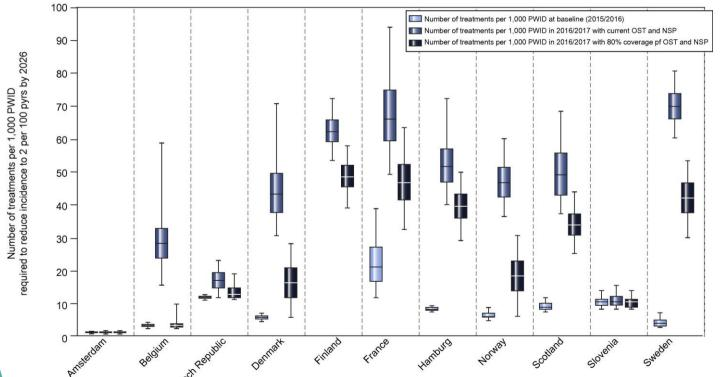


"If there are no cases of reinfection, then you are not treating a current PWID population"

Maximum Reductions in New HCV Infections if Treatment Partnered with Harm Reduction







Specific Issues of Treating HCV in PWIDs



- High priority group for the "treat to prevent transmission" strategy
- Rapid scale-up: A slow scale-up will create HCV "susceptible" PWID without reduction in viremic pool
- Co-management is highly desirable: HCV and drug use disorder
- SVR rates are acceptable comparable to non-PWIDs -- as long as the total treatment course is completed.
- There will be cases of HCV reinfection: be prepared to retreat
- Harm reduction optimization (SSP, OST access) is important: to reduce reinfections and new infections



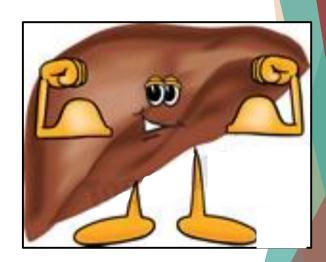




"Keep the Liver in Good Shape

FOLLOW-UP AFTER ACHIEVING VIROLOGIC CURE (SVR)

- No liver-related follow-up is recommended for noncirrhotic patients who achieve SVR.
- Patients with ongoing risk for HCV infection (eg, intravenous drug use or MSM engaging in unprotected sex) should be counseled about risk reduction, and tested for HCV RNA annually and whenever they develop elevated ALT, AST, or bilirubin.



Prevention of fatty liver

- Optimize weight
- Prevent/treat diabetes
- Treat dyslipidemia

Safe levels of alcohol

None if advanced fibrosis

Summary of HCV Management

- A unified response to the opioid crisis in California Indian Count California Indian Count California Los Angeles Shappade Scialage & Shappade
- ~50% undiagnosed → universal screening recommended
- Treatment is simplified with 2 pan-genotypic regimens
 - ≥95% cured with initial treatment
- For persons who inject drugs, important to couple HCV treatment with harm reduction
 - Colocalization of care best model
 - HCV cure rates in PWIDs on or off OST are similar key is completion of treatment
- Care after cure
 - Counsel to reduce risk of infection and maintain good liver health

Thank-You!





Terrault@usc.edu

Helpful Videos on HCV

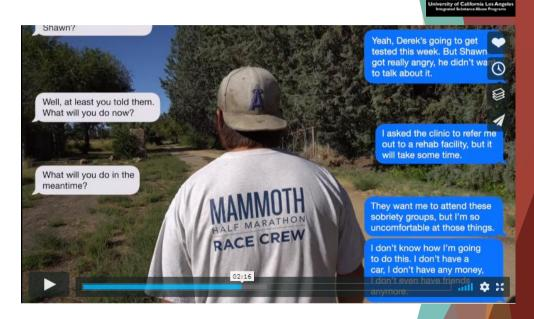


A unified response to





https://www.aaip.org/programs/capacitybuilding-assistance/hepatitis-c-testingtreatment-awareness/



https://vimeo.com/364921289